



# UNICOcoder® MP

Singlejet consumption meter with M-Bus interface EN 13757-2 for warm water up to 90°C DN 15, 20

# Our strength: Your benefit

- Mechanical roller register with 1-litreresolution:
  - Efficient consumption monitoring in energy data management
- Transfer of the effective meter reading:
  No data loss and guaranteed security
  of the billing data
- Batteryless register:No service life restriction
- Robust, high grade wear resistant materials:

Excellent measuring stability and reliability

Measurement of low flow rates:
 Increased cost effectiveness

## **Application**

- Regular consumption monitoring of water consumption within an entire building
- Water meter with M-Bus data communication

## **Options**

- M-Bus peripheral devices
- Other measuring ranges
- NPSM threaded connection

#### **Features**

- Singlejet dry-dial meter with magnetic coupling
- 8 dial resolution with 3 comma place
- Register can be turned for best readout position
- Maximum operating pressure PN 16 bar
- Maximum operating temperature 90°C
- Horizontal or vertical installation
- High grade wear resistant and corrosion proof materials
- Inlet strainer
- Reconditionable and recyclable execution
- C € Conformity according to European Measuring Instruments (MID)
- Serial M-Bus-Interface to EN 13757-2 and M-Bus-Protocol EN 13757-3
- Power is provided from the M-Bus central
- Connecting cable, standard length 1,5m

## GWFcoder®-Technology

#### The 2<sup>nd</sup> generation

The well-established GWFcoder®-system reads the absolute mechanical register value precisely and reliably and provides the data through standardized interfaces. The number wheels with three various long, asymmetrically arranged slots are being scanned through light pipes which are connected to five light emitting diodes (LED). Thus, the exact position of each number wheel can be detected and the encoded absolute register read can be transmitted as part of the M-Bus protocol. This functioning principle is patented by GWF. The GWFcoder®-interface provides an incomparably higher level of information compared to meters with pulse output.

GWF enhanced the reliable technology in its  $2^{nd}$  generation, so that 8 instead of 5 number wheels are being scanned and therefore a resolution of 1 liter is possible.

Documentation: HRE-CH - EPe10125

### Installation

Pipeline:

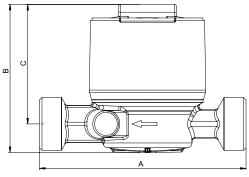
horizontal

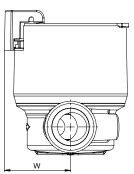
vertical

Meter head:

upwards sideways  $\begin{array}{c} \uparrow \\ \leftarrow \rightarrow \end{array}$ 

# **Dimension Diagram**





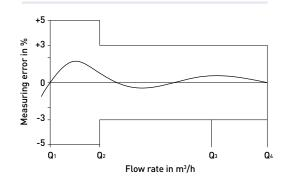
### **Technical Data**

Nominal diameter	DN	mm	15	15	20	20	20
Nominal pressure	PN	bar	16	16	16	16	16
Connection thread on meter	GB	Inch	3/4	3/4	1	1	1
Connection thread on coupling	R	Inch	1/2	1/2	3/4	3/4	3/4
Nominal flow rate	Q <sub>3</sub>	m³/h	2,5	2,5	2,5	2,5	4
Maximum flow rate	Q <sub>4</sub>	m³/h	3,125	3,125	3,125	3,125	5
Partial limit horizontal ±3%	Q <sub>2h</sub>	l/h	50	50	50	50	80
Partial limit vertical ±3%	$Q_{2v}$	l/h	100	100	100	100	160
Minimum flow rate horizontal ±5%	Q <sub>1h</sub>	l/h	31,3	31,3	31,3	31,3	50
Minimum flow rate vertical ±5%	Q <sub>1v</sub>	l/h	62,5	62,5	62,5	62,5	100
Kvs-value		m³/h	3	3	3	3	5
Temperature		max.°C	90	90	90	90	90
Measuring range horizontal			R80	R80	R80	R80	R80
Measuring range vertical			R40	R40	R40	R40	R40

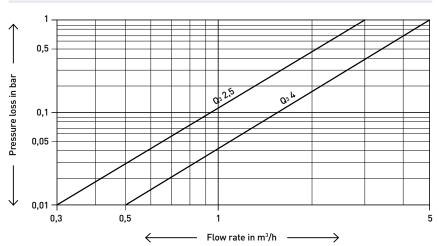
Dimensions and weights							
Length without couplings	Α	mm	110	130	110	130	130
Length with couplings		mm	184	204	202	222	222
Height	В	mm	94	94	94	94	94
Height from pipe centre line	С	mm	76	76	76	76	76
Installation depth from pipe centre line	W	mm	43	43	43	43	43
Weight without couplings		app. g	690	750	720	770	710
Weight with couplings		app. g	830	890	950	1000	940

Permissable ambient temperature UNICOcoder® MP	+5°C to +55°C
Current consumption	max. 2 M-Bus Loads
M-Bus-Interface	EN 13757-2
M-Bus-Protocol	EN 13757-3
Standard transmission speed	2400 baud (optional 300 baud)
Cable length	1,5m

# Measuring error curve



# Typical Head Loss Curve



EPe20128 – 15.06.2013 Subject to modification

